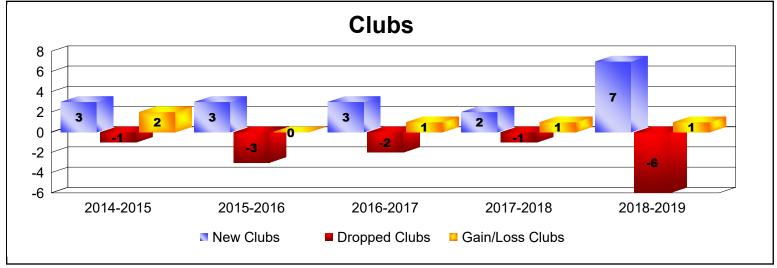
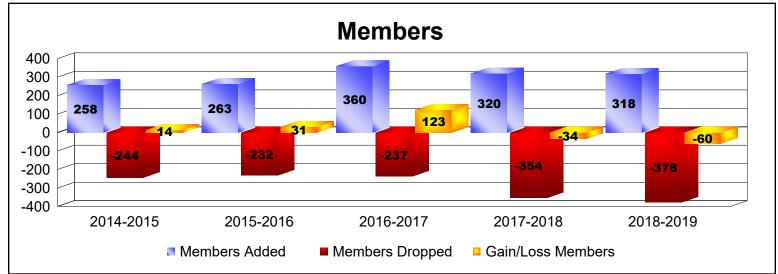
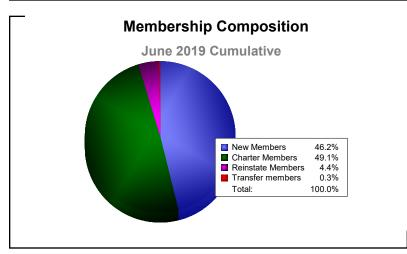
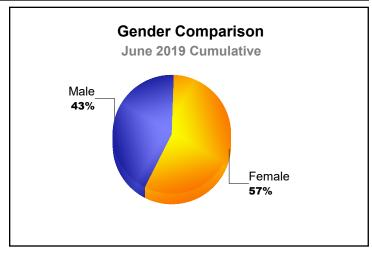
District B 8 As of June 2019 Cumulative

Year	New Clubs	Dropped Clubs	Gain/ Loss Clubs	New Members	Charter Members	Reinstate Members	Transfer Members	Total Member Added	Total Members Dropped	Gain/ Loss Members
2014-2015	3	-1	2	137	79	36	6	258	-244	14
2015-2016	3	-3	0	126	107	28	2	263	-232	31
2016-2017	3	-2	1	277	76	6	1	360	-237	123
2017-2018	2	-1	1	181	79	44	16	320	-354	-34
2018-2019	7	-6	1	147	156	14	1	318	-378	-60
Average	4	-3	1	174	99	26	5	304	-289	15









MBR0065 Page 1 of 1 10/23/2019 1:29:24PM